



Prepare Vehicles For Harsh Weather

As the seasons change, motorists must take steps to safeguard their vehicles, especially when the season changes from fall to winter. Each winter, many vehicles are subjected to sub-zero temperatures, snowfall and icy roads, and such conditions can take their toll on vehicles over time. Taking steps to prepare vehicles for winter weather is a vital step that can make cars and trucks safer for drivers and their passengers. BATTERY - Old batteries should

be replaced before winter begins. Without a strong, properly functioning battery, engines cannot turn over. Most batteries last between three and five years. However, extreme cold can compromise batteries, especially those that have been around awhile. Batteries are made up of acid and water, and cold temperatures can freeze the water, thereby affecting battery performance. According to AAA's Automotive Research Center, at 32 F, the average battery loses 35 percent of its strength.

Newer batteries can be protected by starting the vehicle each day to warm up and recharge the battery. Let the car run for at least 10 min-

utes if you cannot take an extended drive. EXTERIOR MAINTENANCE -

Keeping a car waxed and sealed can help maintain a durable exterior finish. This includes not only the paint, but the rubber and vinyl parts of the car's exterior. Winter is a good time to switch to a heavy-duty synthetic wax that can shield against water and road salts. High-quality sealants can be used on bumpers, trim and rubber

door seals as added protection. Speak with an automotive retailer or even the car dealership if you are unsure which products will make your car's parts most durable for winter weather.

Do not stop washing your car just because the weather is cold. Slushy, wet roads and snow-melting salts can speed up the formation of rust or other decay on the undercarriage of the vehicle. These materials will need to be periodically cleaned off. Flush the underside of the vehicle whenever possible, taking advantage of any dry, slightly warmer days. TIRE PRESSURE - According to

TIRE PRESSURE - According to the automotive retailer Pep Boys, vehicle tires lose a pound of air pressure for every 10-degree drop in temperature. Many modern cars will alert to changes in air pressure, and drivers should be diligent in maintaining the proper tire pressure. Fuel economy as well as handling ability can decline when tires are not inflated properly. Tires can be refilled at many gas stations for little cost. WIPERS - Visibility is key in haz-

WIPERS - Visibility is key in hazardous weather conditions, and keeping the windshield clean is a priority. This means ensuring there is enough windshield wiper fluid in the car and that it is a product that will not freeze.

Wiper blades can freeze and crack in the winter. Older blades may be more susceptible to damage. It's a worthy investment to replace existing wiper blades at the start of each winter. When vehicles are parked, pull the wipers off of the windshield to safeguard them from sticking and cracking. Cold weather requires drivers to

Cold weather requires drivers to amp up their vehicle maintenance routines. Consult with a mechanic or automotive retailer for more ideas and products that can help your vehicles operate safely and efficiently this winter.



Call 484-662-4004

STATE INSPECTION & EMISSIONS, ENHANCED INSPECTIONS, AUTO AND TRUCK REPAIRS, BATTERIES





www.epvmerchandiser.com



What To Do After Being Involved In A Car Accident

Car accidents happen every day, and rare is the experienced driver who has not been involved in at least one accident during his or her time behind the wheel. Drivers or passengers who have been involved in previous accidents may react calmly when involved in another accident, but the experience of being in a car accident can be shocking to those people who have never before been involved in a car crash.

According to the World Health Organization, there were 1.25 million road traffic deaths across the globe in 2013. But not every traffic accident involves a fatality, and many are minor incidents in which all involved parties walk away unharmed. Unfortunately, all traffic accidents, however minor they may be, have financial ramifications, and it's in drivers' and passengers' best interest to familiarize themselves with the right way to respond to traffic accidents should they find themselves in a crash.

 Dial emergency services. After pulling over and out of traffic, drivers and passengers involved in traffic

accidents should dial 9-1-1 emergency services. If drivers are incapable of pulling onto the shoulder or out of the way of oncoming traffic, immediately put on the vehicle's hazard lights and dial 9-1-1. Enlisting the help of emergency services like 9-1-1, even when no one appears to be injured and no vehicles seem to be damaged, is necessary because the presence of a neutral third party like a police officer or emergency medical technician can be helpful should the accident ultimately lead to legal action. • Exchange insurance information. After each driver has pulled over and is out of harm's way, attempt to exchange insurance information. If you lost your insurance card or can't find it in your vehicle, don't panic. Simply use your mobile phone to call your insurance company and get your policy number. Police may let you off the hook if you can provide proof of insurance, even if you don't have any such proof in your vehicle. If the other driver appears irate and/or confrontational, wait until the police arrive to exchange insurance information and

do your best to avoid this person. • Obtain a police report! Police reports are vital, even when accidents are minor. Insurance companies may not pay damages if no police report has been filed and the involved parties have differing accounts of the accident. And drivers' premiums may increase if they are involved in an accident in which no one is deemed at-fault. Always protect yourself after a traffic accident by calling the police and obtaining their official report of the incident. Also, ask the responding officer if you are required by law to

report the accident to the local motor vehicle agency. Some areas require this, while others do not.

 Take photos. If you have a smartphone or camera on hand, take as many photos of the accident as you can without risking your safety. Time-stamped photos may help you should a lawsuit or other legal action be taken in the future. Car accidents can be scary, and

Car accidents can be scary, and knowing how to respond to accidents can help drivers and passengers make the best of unfortunate situations..





WEATHER-MASTER ST2

KANTNER'S TIRE SERVICE, INC.

230 South Franklin Street, SHOEMAKERSVILLE • 610-562-2567

Hours: Mon. thru Fri. 7 to 5; Sat. 7 to 12

www.kantnerstire.com • GLENN ROBERTS



Tri-Polymer Blend Tread Compound Specially formulated for excellent winter traction while

maintaining wet and dry performance and treadwear.

Enhanced Studded Performance A new stud pin hole design improves stud retention and the number has been increased allowing for the use of a greater number of studs for better traction on ice. The stud size is conveniently molded into the sidewall for easy reference.

Computer-Optimized Random Pitch Sequence

The tread pitch sequence has been computer-optimized to reduce tread related tire noise for increased riding comfort.

610-944-0181

610-944-0898



jjsupholstering.com

AUTO BODY SERVICE, INC.

FREE ESTIMATES COMPLETE AUTO BODY & PAINT SERVICE

We work with all insurance companies. Family owned and operated for 25 years.

RICHARD L. BOYER 97 WALNUTTOWN RD, FLEETWOOD, PA 19522



Page 13-CC

VISA Augustan



light truck, we'll guarantee them for 24 months or 24,000 miles, whichever comes first. You'll also have the opportunity to extend your coverage, too. When you pay for your repairs with your NAPA AutoCare EasyPay credit card, your warranty is extended to 36 months, or 36,000 miles. That's up to three full years of peace of mind. Best of all, this comprehensive warranty is available at over 13,000 NAPA AutoCare Centers nationwide. So when you travel or relocate, you never have to

include sunlight, ozone and other light begins to deteriorate, typically within two to three years of initial usage. In some cases, aging bulbs may be delivering up to 30 percent less light than they delivered when they were brand new. WHY ARE AGING HEADLIGHT

BULBS UNSAFE? When driving at night, many concern, as the National Safety Council® notes that traffic death rates are three times greater at night than during the day.

But oncoming motorists are also affected by unbalanced, inconsis-tent light beams. Such motorists may have difficulty seeing and identifying vehicles with just one headlight operating at peak capacity, and some may even mistake oncoming cars and trucks for motorcycles. That can create positioning issues that put drivers on both sides of the street in jeopardy

IRAIJERS

NOW SELLING CARGO PRO and SNO-PRO **ALUMINUM TRAILERS**



REPLACE HEADLIGHT BUI BS IN PAIRS?

By replacing headlight bulbs in pairs, drivers are doing their best to ensure their vehicles produce consistent, balanced light beams that can make nighttime driving safer for everyone on the road. Lumileds also notes the long-supported automotive industry standard of replacing various vehicle parts in pairs. Replacing parts such as tires, brakes, shocks and wiper blades in pairs ensures vehi-cles will maintain proper balance and function properly when driving at night and during the day. Drivers' nighttime visibility suffers

greatly when one headlight bulb is producing significantly less light than the other. Replacing bulbs in pairs can help motorists make the road safer for themselves and their fellow drivers.



www.givlerstrailers.com

ENGINES & TRANSMISSIONS

Brad Givler, Proprietor

Car Haulers

www.epvmerchandiser.com


worry about your vehicle - there will be a NAPA AutoCare 3-Years / 100,000-Miles Center nearby to help you get back on the road. Parts & Labor **Nationwide Warranty!** *Some limitations apply. Ask us for details. We Install - CO! HOURS: Mon-Fri. 8 am-5 pm; VISA ENGINES & TRANSMISSIONS Sat. by Appointment

www.premierautofleetwood.com

4 Reasons For A Check Engine Light

Vehicles rely on many components working harmoniously to function at optimal capacity. Any number of systems can go wrong, and oftentimes the first indication

that something has gone awry is an illuminated dashboard signal. One such signal is the "check engine" light. Many drivers have little idea what to do when this



* * *

To submit online or for more information, visit

Laser 4-Wheel Alignment

• PA Inspection/Emissions

Truck & Van Accessories

Professional, Friendly &

We Repair With Care

Since 1945

Major & Minor Repairs

Air Conditioning

Tires & Wheels

Honest Service

Engine Diagnostics

Alignment

quakerstate.com/rewards

Myers Auto Service LLC repair of all makes and models

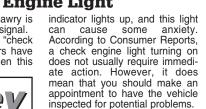
2. Dirty oxygen sensor: A faulty or clogged sensor may not provide the right information about unburned oxygen from the vehicle's exhaust tors how much fuel is burned. Compromised data can cause a decrease in fuel efficiency. Some do-it-yourselfers can replace an oxygen sensor on their own, but those who can't should have the issue addressed immediately by a professional. Too much speed or load: Towing a trailer or another heavy item may put strain on the vehicle and cause the light to come on because of loss of power. Lightening the load and reducing Always consult with the owner's manual to determine the towing capacity of your vehicle. 4. Short or faulty code: Computers aren't always foolproof, and sometimes an electrical short or another similar prob-lem can cause a light to come on. Bring the vehicle to an automotive supply store. Such stores typical-ly have diagnostics tools that can be hooked into the car's computer and provide a more detailed understanding of what is triggering the check engine indicator. In many cases, a steady check engine light is not a serious concern. However, when such a light comes on, drivers should try to find out why as soon as possible.

How Far Would You Drive To Know That Your Car Will Be Fixed **Correctly?**

Considering today's economy, it has never been more important to get your vehicle fixed correctly the first time.

At Outten Chevrolet of Hamburg OMER

All Roads Lead To Hamburg!



appointment to have the vehicle inspected for potential problems. Check engine lights are part of a car's onboard diagnostics. The light turning on may indicate something minor, such as a loose fuel cap, or something more seri-ous like a misfiring engine. When the light turns on, drivers wondering why may want to see if the answer is related to one of the fol-

NAPA

lowing issues. 1. Loose gas cap: Fuel vapors can leak out and air can get in when the fuel cap isn't secured correctly. This can compromise the fuel system and make the check engine light come on. Take off the cap and then reseal it to see if that alleviates the problem. Cracked caps will need to be replaced.

4 Bowers Road Mertztown, PA 19539

610-899-0275

Ron Myers owner/mechanic

state & emissions inspections aeneral repair

**** Have Your Car Ready For Fall & Winter Driving! HINNERSCHIETZ Auto Service State Inspections & Emissions SERVICING ALL YOUR DOMESTIC & FOREIGN NEEDS SPECIAL NOW ON NEW TIRES Oil Changes
 Factory Maintenance • Oil Changes • Factory management • Timing Belts • Computer Diagnostics AS 4845 Buckeye Road, Emmaus, PA 18049 610-965-2357



specializing in

Subaru repair

We're Only: **15 Miles From Laureldale/Temple** 20 Miles From Reading **15 Miles From Schuylkill Haven**

COUPON OUTTEN CHEVROLET OF HAMBURG FOUR-WHEEL ALIGNMENT \$7 **Q**95

Check steering, suspension & shocks. Set toe-in, camber & caster (where applicable). Check tie-rods and ball joints. Check tire pressure and inspect tires for cuts, damage, & uneven wear. Not valid with other offers. Valid on most vehicles. Plus tax, if applicable. Coupon valid at vehicle check-in. Expires 11-30-16. Good only at Outten Chevrolet. CERTIFIED SE

Let Our Experienced Service Advisors and Technicians Diagnose and Repair Your Passenger Car or Light Truck. Call For An Appointment Today. We Service Chevrolet - Pontiac - Buick -**GMC and Chevy Trucks** COUPON OUTTEN CHEVROLET OF HAMBURG

BONUS COUPO You Spend This: You SAVE This: \$50.00 - \$99.99 \$5.00 \$100.00 - \$199.99 \$10.00 \$200.00 - \$299.99 \$20.00 \$300.00 - \$399.99 \$30.00 \$400.00 - \$499.99 \$40.00 Good only at Outten Chevrolet. Not valid with other offers Coupon valid at vehicle check-in. Offer expires 11-30-16. CERTIFIED SERVICE WP Find us on facebook Free Shuttle Service

Pick Up And Delivery **Fleets Welcome** RT. 61. HAMBURG OUTTENCARS.COM 10-562-2216

e-Subscribe to the East Penn Valley or Northern Berks Merchandiser at: www.windsorpress.com

Page 14-CC

WP

WF





Abrasive Blasting and Refinishing • Trucks • Frames • Trailers **Fleet Service Specialists Classic Repairs** and Restorations



Cars (Domestic and Foreign)

Semis

Pickup Trucks

Color Change

Winter can be an unforgiving season. Freezing temperatures coupled with snow and ice can take its toll on people who live in climates where cold weather is a fact of winter life. While winter can test people's

patience, it also can be harsh on cars and trucks. Understanding what components of a vehicle can be compromised by drop-ping temperatures and snowy roads can help drivers take action to safeguard their automotive investments.

While winter can wreak havoc on just about every part of a vehicle, there are some parts that seem to bear the brunt of Old Man Winter's abuse. Properly servic-ing and caring for a car or truck can help.

Drivers should take their vehicles for a tuneup and inspection before wintry weather arrives. A mechanic will examine the car battery and check antifreeze levels and make sure that the thermostat, defroster, brakes, and even wiper blades are working effectively. Have the tires inspected for adequate tread,

which can make navigating roads safer. If the treads are worn, replace the tires. In addition to visiting their mechanics, drivers can perform some inspections and fixes themselves.

· Check that all of the vehicle's lights are operational so your car can be easily seen during inclement weather. Exchange your existing windshield washer fluid with one that will not freeze in cold conditions. Check the nozzles on the windshield-washer system routinely and clear out any blockages of ice or debris. While addressing windshield washer fluid, also replace worn out windshield wiper blades with ones that can withstand snow and icy weather.

 A new coating of wax can serve as a shield against road salt, snow, sleet, and rain. Try a polymer wax to protect the paint. Whenever possible, rinse off salt and grime so it does not dry on the car and gradually wear away at the paint. Some drivers mistakenly believe that salt stops being a problem once it dries simply because moisture is the active ingredient for a corrosive reaction. But humidity in the air is enough to keep the salt eating away at the car's paint, and that can contribute to rust. Be sure to rinse off the undercarriage of the vehicle as well.

 Have your tires' alignment checked toward the end of winter or early spring. A season of traveling over pothole-ridden roads or hitting curbs buried under snow drifts can affect the alignment. Get everything back on track. Similarly, inspect tires routinely, as weather changes can affect tire pressure and strength. Use a soft snow brush or a foam brush to clear snow off of the car. Avoid hard plastic scrapers you might use on your windshield, as they can scratch painted surfaces.

Try to park the vehicle in a garage or under a car port, each of which can protect cars and trucks from the often harsh elements of winter.

Scrapers should only be used on windows and not on the body of the car or rear windows with automatic inglass defrosters.



 Fiberglass Repairs & Refinishing SMC Repairs • Custom Striping

WE WORK WITH ALL INSURANCE COMPANIES



Page 15-CC

www.windsorpress.com

CAR CARE GUIDE - EAST PENN VALLEY MERCHANDISER FOR OCTOBER 5, 2016



Motor vehicles are sizable investments that, for many peo-ple, trail only homes and educations in terms of the biggest expenses they will ever have. So it's in drivers' best interests to take every step possible to protect their investments and keep their vehicles running smoothly as long as possible. While knowledgeable mechan-ics can be invaluable resources, drivers can take several minor, simple steps to keep their cars running smoothly for years to come.

• Perform weekly visual inspec-tions. Few drivers take the time to look at their vehicles once those vehicles lose their new car luster. But visual inspections can help drivers find problems that, though minor, may impact their vehicles' performance. For example, a routine

examination of vehicle tires can indicate if those tires are prop-erly inflated. Poorly inflated tires can decrease fuel efficiency and affect the overall safety of a vehicle. If tires appear flat, check their pressure and inflate them to the levels listed in your owner's manual.

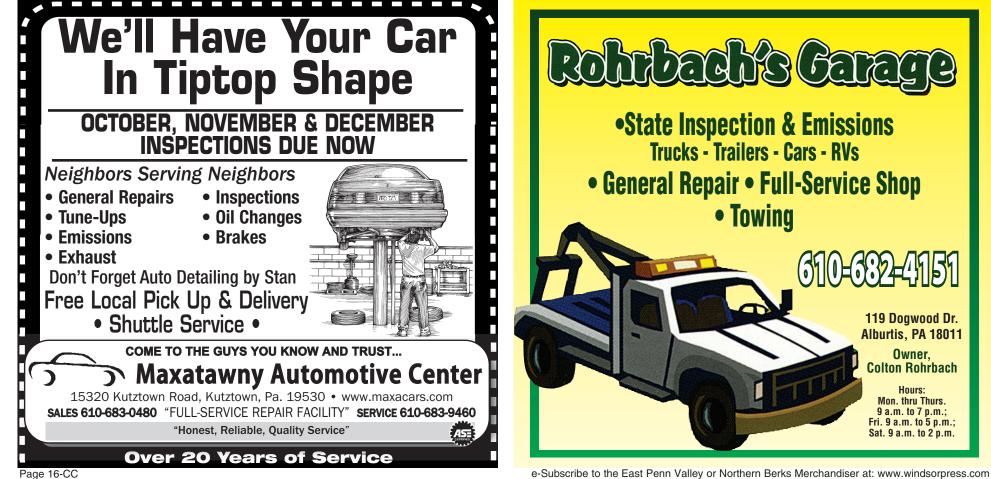
· Look for fluid leaks. Another telltale and easily identifiable sign that a vehicle needs some maintenance is the sight of fluids beneath the car. If you notice puddles or stains beneath where you normally park your car, your vehicle may be leaking fluids. Note the color and consistency of the fluid and then call your mechanic to determine which fluid is leaking and how to fix the problem.

• Stick to manufacturer-recom-mended maintenance schedules. Whether your vehicle is brand new or has some tread on its tire, consult the owner's manual for manufacturer recommendations with regard to changing fluids and replacing filters. Many recent models can now be driven roughly 5,000 miles before they need an oil change, but check your owner's manual for the guidelines established by your vehicle's manufacturer, and adhere to that schedule religiously. If you drive an older car, recognize that the vehicle may benefit from more frequent oil changes and tuneups. In addition, read the manual for

additional guidelines, such as how often to replace the air fil-ter, headlight, turn signal and lamps, windshield brake wipers, and other vehicle parts that can wear down over time.

· Look under the hood as well. While many drivers feel that the area beneath their vehicles' hoods is best left to the professionals, you can still lift up the hood every so often to see if there are any glaring problems that demand attention. Inspect rubber belts for signs of wear and tear, and know that such belts may need to be replaced every 50,000 miles or even more frequently depending on your driving habits. Lifting the hood is also necessary when checking fluid levels, which you should check periodically and before and after any long trips. Drivers who notice or suspect damage when performing simple vehicle maintenance should bring these concerns to the attention of their mechanics as soon as possible.





Page 16-CC

CAR CARE GUIDE - EAST PENN VALLEY MERCHANDISER FOR OCTOBER 5, 2016

NAPA On Pennzoil Synthetic Oil KNOW HOW 0020 5020 10030 Only 99 5**/** qt. No Limit PENNZOIL While Supplies Last Ask About Our Other Oil Specials 610 944 7678 610 562 3008 683 823 60 State Street amburg, PA 19526 wain Street d, P<u>A 19522</u> PA 19530

8 Factors That Can Affect Auto Insurance Premiums

Auto insurance is a necessity for drivers in many localities. But while local laws may mandate drivers have insurance, no such laws mandate how much drivers must pay to insure their vehicles. Certain fac-tors can influence just how much drivers will pay for their auto insurance policies.

1. Complacency: Doing nothing at all may find you spending too much on auto insurance. Many drivers fail to routinely shop around for coverage, and that can be costing them money. In its 2013 Insurance Shopping Study, the research firm J.D. Power found that only 23 percent of auto insurance customers shopped their policies in the past 12 months. Shopping around for a better rate can save drivers consid-erable amounts of money, and the Internet has made comparison shopping easier than ever before. 2. Coverage and deductibles: The type of coverage you choose, as well as the amount of your deductible, will affect the cost of your policy. Choosing a higher deductible (the amount you pay out of pocket before insurance will start to pay) usually leads to a lower monthly payment. Full coverage

may not be necessary if you own your car or the car is old and not worth that much.

3. Location: Where you live can affect the cost of your insurance premiums. Since most traffic acci-dents occur close to home, the area where you live factors heavily in the cost of your policy. Densely populated neighborhoods with more cars mean you could be at a higher risk of accident, theft and injury. Plus, costs for repairs may be higher in these areas. Moving to a less populated area can reduce insurance costs.

4. Age/gender: A person cannot change his or her age, but it's wise to realize that age and gender can affect costs. Young men typically incur higher rates than young women. Understanding your potential insurance costs can help you when choosing a vehicle. 5. Vehicle type: According to State

Farm, some insurance companies increase premiums for cars deemed more likely to be damaged or stolen. A vehicle that scores high in independent safety ratings may be cheaper to insure than vehicles that scored low on safety tests. 6. Credit score: Raise your credit score and you may be able to lower car insurance costs. your According to the research firm Conning & Co., roughly 92 percent of insurers use your credit information as a factor to determine rates. Studies show that people with bad credit tend to file more and higher claims

7. Marital status: Statistics show that people who have tied the knot are involved in fewer accidents and given fewer tickets than people who are single. Getting married can reduce insurance premiums, as can combining or bundling policies with your spouse.

8. Driving history: A driving history full of accidents and tickets can affect your insurance rates. However, many tickets and acci-dents that do not involve injuries stop affecting insurance rates after three years. Driving safely and bid-ing your time until your tickets and accidents no longer influence your

rates can save you money. Drivers have control over how much they spend on auto insurance. Safe driving habits, the right choice of vehicle and where drivers choose to live can influence the cost of their auto insurance policies.



Insurance specialists in... Antique, Classic, Modified, and Street Rod Insurance YOUR BEST SOURCE FOR COLLECTOR CAR INSURANCE ensed with ALL the top Collector Car Insurers in the U

Complete Auto Service Privately owned and operated sonal service every time nplete auto repair brakes, shocks, exhaust v offering towing **USHOMOT** Best State Inspection Price In Town only \$32.95 AUTOCARE CENTER (MAPA) PENNZOIL Keeping Your Car On The Road!! Service uto Kepar Cooling & Heating Systems ♦ Valve Jobs Alignment ♦ All Electrical Work ♦ Tune-Ups Suspension Strakes Exhaust Systems Diagnostic Equipment Clutch Work Transmissions Check Engine Lights ♦ Radiators Air Conditioning Systems ♦ OBD II & SRS Engine Overhauls We Service: Factory Recommended Japanese Service European Available American NAPA **S.U.V**. (Will Not Void Factory Warranty) BEST SYNTHETIC 20.00 \$10.00 \$**30.** STATE INSPECTION OIL OF OF 0 IN TOWN CHANGE ANY SERVICE ANY SERVICE ANY SERVICE **OF** \$100 OF \$200 OF \$300 \$5.00 OFF **OR MORE OR MORE OR MORE** HALYE'S AUTOMOTIVE, MAXATAWNY BO1 Kutztown Rd. 610-683-6707 With this coupon. Not valid with Excludes Tires & Batteries Halye's Auronorive, 15801 Kurziowa Ro., Maxatawny e 610-683-6707 With this coupon. Not valid with other offers or prior services. Offer expires 11-25-16. WP HALYE'S AUTOMULIVE, MIAAALWAT 15801 KUTZTOWN RD. 610-683-6707 With this coupon. Not valid with other offers or prior services. Offer expires 11-25-16. WP FREE FREE **BUY ANY 4 TIRES,** GET PREWINTER CHECKUP TIMING BELT \$40.00 OFF Check belts, hoses, battery, with timing belt service Call the shop for details tires & coolant HALYE'S AUTOMOTIVE, MAXATAWNY 15801 KUTZTOWN RD. 610-683-6707 With this coupon. Not valid with

15801 Kutztown Road • Rt. 222, Maxatawny, PA 19538 Mon. - Fri. 7:30 to 5:30; Sat. 8:00 to 12:00

HALYE'S AUTOMOTIVE, MAXATAWN

15801 KUTZTOWN Rd. 610-683-6707

Stay Safe When Driving In Wet Weather!

Drivers must modify their driving habits when weather compromises their visibility and makes road conditions unsafe. Rain can fall any time of year, but tends to be most problematic in spring. According to the Federal Highway

Administration, wet roadways, and rain in particular, are the main cause of weather-related vehicle crashes. The National Highway Traffic Safety Administration notes that, between 2004 and 2013, rain caused 573,784 crashes.

To drive safely in the rain and avoid accidents, drivers should follow certain precautions.

• Maintain windshield wipers. Inspect and, if necessary change windshield wipers regularly to ensure they are working optimally. Always test wipers before driving

in rainy weather.Turn on lights with wipers! Reduced visibility is a major conavoid using cruise control.Maintain tires. Proper inflation driving as safe as possible. tributor to wet-weather accidents Drivers' views may be hampered by falling precipitation and glare from wet roadways. Cloudy conditions and fog also compromise vis-ibility. When using windshield wipers, turn on your headlights as well. This makes your vehicle more visible to other motorists and improves your own ability to see the road and pedestrians. • Recognize changing road conditions. Roadways accumulate oil and engine fluids that can float in rainwater, creating slippery road surfaces. This is usually a problem 99 FIVE POINTS ROAD MERTZTOWN, PA 19539 during the first few hours of a rain-"CALL FOR GOOD USED PARTS" storm or in areas that receive little precipitation and then are subjected to downpours. These fluids make rain-soaked roads even more slippery. Slow down, leave more room between vehicles and try driving in the tracks left by vehicles ahead. • Reduce speed. The automotive group AAA says hydroplaning, when the tires rise up on a film of **Full-Service Auto Repairs** water, can occur with as little as 1/12 inch of water on the road. The group goes on to say that tires have to displace a gallon of water per second to keep the rubber meeting the road. Drivers should reduce their speeds to correspond Monday - Friday 8:00 a.m. to 5:00 p.m. to the amount of water on the

roadway. New tires can still lose some contact with the roadway, even at a speed as low as 35 mph. Therefore, reducing speed and avoiding hard braking and turning sharply can help keep the rubber of the tire meeting the road.

• Rely on the defogger. Use the car's windshield defroster/ defogger to improve visibility. Turn it on early and keep it on until the rain has stopped and visibility has improved.

Recover from a skid. Skids can be frightening, but when skidding, resist any temptation to slam on the breaks. Instead, continue to look and drive in the direction you want to go and slowly ease up on the accelerator.

tant to maintain control over the vehicle in rainy conditions, so

and tire tread levels can improve traction. AAA recommends checking tread depth by inserting a quarter upside down into the tire groove. If you can see above Washington's head, start shopping for new tires. Check tire pressure on all tires at least once a month. Get an accurate reading when tires are cold and adjust air pressure accordingly.

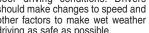
HALYE'S AUTOMOTIVE, MAXATAWNY 15801 Kutztown Rd. 610-683-6707

With this coupon. Offer expires 11-25-16.

www.epvmerchandiser.com

distractions Avoid other Distracted driving can be hazardous during good road conditions and even more dangerous when visibility and other factors are compromised. Switch phones and other devices off so you can fully focus on the road and other drivers.

 Skip the cruise control. It's impor-Rainy weather can contribute to poor driving conditions. Drivers should make changes to speed and other factors to make wet weather **STERNER'S USED CARS** SALES & SERVICE **CARS BOUGHT AND SOLD** PARTS-SERVICE TOWING AND INSPECTION PHONE 610-682-3000 koko1@dejazzd.com Kutztown Auto Exhaust 111 East Main Street, Kutztown, PA 19530 State Inspections ~ Custom Pipe Bending 610-683-8886 www.windsorpress.com



13th Largest Collector Vehicle Insurance Agency for Hagerty Ins. 8th largest on the East Coast

#1 Collector Vehicle Insurance agency for Hagerty Insurance in Pennsylvania

Agreed Value Coverage you need at a price you won't believe! Physical Damage claims paid on average in less than 10 days

INSURANCE MARKETS AND PRICES FREQUENTLY CHANGE. PEOPLE WHO ARE CONSISTENTLY KNOWLEDGABLE, APPRECIATIVE, AND CAN HELP IDENTIFY, PROTECT & RECOVER OUR CLIENTS' GREATEST FINANCIAL ASSETS IS WHAT YOU CAN EXPECT FROM OUR AGENCY.

> Great programs for your specialty cars AND for your Home -- Auto - Business - Health - Life --For *VIP* quick quotes call Margaux or Donna at 610-926-5060 Direct or 1-800-408-5060 **Insurance Offices, Ltd.** "We Make Insurance Simple" www.InsuranceOfficesLtd.com 5445 Pottsville Pike, PO Box 641 Leesport, PA 19533

www.epvmerchandiser.com



e-Subscribe to the East Penn Valley or Northern Berks Merchandiser at: www.windsorpress.com



Inspect Tires Before Fall Road Trips

Road trips are an autumn tradition for many people. Excursions to see the fall foliage can be aweinspiring, but drivers must make sure their vehicles can handle such jaunts.

Tire inspections are essential before hitting the open road. The following are a handful of steps drivers can take to ensure their tires are up to the task of fall road trips

• Give tires the eye test. The eye test can be an effective and quick way to detect tire damage. Uneven wear may be indicative of insufficient tire pressure or an alignment problem. Uneven wear also may indicate the vehicle is experiencing problems with its steering or suspension. But many times uneven wear can be remedied by a simple tire rotation, so take your vehicle to your mechanic if you notice uneven wear

· Look for stowaways. Uneven wear is not the only thing drivers can detect with their eyes. In the course of your travels, your tire might have picked up a few stow-

find any freeloaders, take your car to your mechanic, as your tires may need to be replaced. Look for cracking or bulging treads. Cracking or bulging treads or sidewalls can eventually cause a blowout, which can put you and your fellow road trippers in serious jeopardy. Cracked or bulging treads or sidewalls indicate tires are worn or weak, so bring your car to your mechanic for an inspection if you discover such problems.

· Perform the penny test. The penny test can help motorists determine if tire treads are worn. To perform the test, insert a penny with Abraham Lincoln's head pointing upward into the tread. If the tread does not reach the top of Lincoln's head, your

tire's treads are worn. • Check tire pressure. Right before you pack up the car to hit the open road, check each of your tires' pressure, making sure the pressure in each tire is at the level recommended in your own-er's manual. Inflating tires to the proper pressure takes just a while also saving you money at

the filling station. Properly maintained tires can go a long way toward ensuring the fall road trip season is a success.

Address Windshield Damage Promptly

Windshields are designed to protect drivers and their vehicles from wind and other natural elements while the cars are in motion

Windshields are made from tempered glass, which is processed by controlled thermal or chemical treatments to increase its strength compared to normal glass. While relatively strong for a pieces of glass, windshields are not impervious to damage. All it takes is a single rock or piece of road debris to be kicked up from the roadway and hit the windshield to cause a problem.

Every day, motorists encounter pebbles or other small missiles that bounce up from the road and come in contact with their wind-shields. Many deflect with no problem, but under high speeds, debris can cause chips, dings, and even cracks in the windshield.

Cracks easily spread from road vibration and heat and can compromise the integrity of the windshield. If your car's windshield is cracked and it shatters during a collision, you and your passengers are at great risk of injury. In addition, police officers can write tickets if windshields appear to be unsafe. So it's in drivers' best interests to repair damaged windshields promptly.

Drivers may be able to repair small dings themselves with a do-it-yourself windshield kit available at automotive retailers. If a crack is less than six to 12 inches long, it can probably be repaired as well. However, more signifi-cant damage will require that the entire windshield be replaced. Windshield replacement or repair is a necessity when windshields chip or crack.



or Dunlop[®] tires on the Goodyear Credit Card. *All offers with the Goodyear Credit Card are subject to credit approval. Mail-in Rebate paid in the form of a Goodyear Visa Prepaid Card. Get up to an \$80 Rebate on a qualifying purchase or double your rebate up to \$160 when the purchase is made on the Goodyear Credit Card. Prepaid Cards are issued by Citibank, N.A. pursuant to a license from Visa U.S.A. Inc. and managed by Citi Prepaid Services. Prepaid Cards will not have cash access, can be used everywhere Visa debit cards are accepted, expire after 6 months, and other terms, conditions and fees apply. See Prepaid Card for details. See store associate for complete details. Additional terms and conditions apply

Offer valid on

purchases made between

Oct. 1 and

Dec. 31, 2016

Get Your Mail-In Rebate On a Set of Four Tires on Purchases Made Between 10/01/16 and 12/31/16				
Standard Rebate Levels		Eligible Tire Purchased		2X Rebates®
\$80	 ❑ Assurance[®] TripleTred[™] All-Season ❑ Assurance^{® ∞} TripleTred[™] All-Season 	□ Eagle® F1 Asymmetric All-Season C	 Wrangler[®] All-Terrain Adventure with Kevlar[®] 	\$160
\$ 60	Assurance® ComforTred® Touring Wrangler MT/R® with Kevlar® Ultra Grip® Ice		□ SP Winter Sport 4D® □ SP Winter Sport 4D® ROF	\$120
\$ 50	D Eagle® Sport All-Season	D Wrangler DuraTrac®		\$100
^{\$} 40	 Assurance[®] All-Season Assurance[®] Fuel Max[®] Assurance^{® cs} Fuel Max[®] 	□ Wrangler SR-A®	Ultra Grip® Winter Winter Maxx® Winter Maxx® SJ8	\$80

Francis L. Werley, Route 61, Hamburg, PA 19526

ND

GAME

On Tires With Game

GOODŸYEAR

With the purchase of a set of four eligible Goodyear®

610-562-2236

GOODFYEAR

Score Rebates*

D



Is Your Car **Ready For**

* Wipers

* Antifreeze

* Battery


- * Lights
- * Washer Fluid
- * Belts & Hoses





CAR CARE GUIDE - EAST PENN VALLEY MERCHANDISER FOR OCTOBER 5, 2016

www.epvmerchandiser.com



LOCAL TRUCKS STARTING AT \$12,900



Several To Choose From

Ford Connect & Transit Vans

Low Miles, SAVE THOUSANDS!


\$12,000 Tilt Lift Plate On Rear

14' Box Truck Diesel

unitai elinullu undlii yiu,	,000				
1983 Cadillac Eldorado Call Fol 38,000 Original Miles, "1 Owner", Local Vehicle Its Wh	r Price ole Life				
2011 Kia Sorento Awd\$					
2008 GMC Sierra Reg. Cab, Long Bed					
2012 Chevy Cruze Sdn					
Stick Shift, Sporty 19,000 Miles	,				
2010 GMC Terrain SLE-2\$	13,800				
2007 Jeep Cherokee 4x4 Low Miles\$	12,900				
2011 Dodge Ram 4x4 20" Chromes, Loaded\$					
2010 Buick Enclave CXL\$					
2009 Cadillac SRX AWD 3rd Seat, Loaded\$					
2015 VW Passat 23,000 Miles\$					
2016 Jeep Renegade 4x4 Like New\$					
2012 Dodge Avenger Low Miles					
2012 Douge Averiger Low Miles					
2010 Buick LucerneLuxury For ^{\$}					
2014 Toyota Tacoma\$ Only 12K, Like New, SAVE \$2,000	20,900				
	17 000				
2009 Cadillac SRX 48,000 Mi., Loaded, AWD\$					
2014 Hyundai Veloster\$ Bright Blue, SAVE \$1,000	'14,900				
2 SPORTY MUSTANGS 2012 & 2014 SAVE THOUS	ANDS				
CTS COUPES & SEDANS 9 To Choose From					
Over \$20,000 Under Original MSRP					
. ,					

SPORTY HOT SUMMER FUN RIDES





TAHOES- 4 To Choose From Save Up To \$20,000 Under Orig. MSRP 2010 RAV4 AWD LTD Low Mi., save \$2,000\$17,900 2010 Jeep Wrangler 4x4 Low Miles\$21,900-

Kutztown Auto Certified Servic

\$**13.900**

Authorized Warranty Repair Facility come For Appointment

2011 Chevy Equinox AWD LT

9 GMC TERRAIN TRADES

TO CHOOSE FROM

8:00 am to 12 Noon

Open Saturdavs

For Service



4 BUICK ENCLAVES TO CHOOSE FROM

SAVE \$1,000

.\$**14,777**

\$ ~

SAVE THOUSANDS

Hall



Berks County's Exclusive Buick, Cadillac, GMC & Preowned Superstore

610-683-88

Monday thru Thursday till 8:00 pm • Friday till 6:00 pm • Saturday till 5:00 pm

Rt. 222 & 662 In Fleetwood • 610-683-8800 • www.kutztownauto.com



e-Subscribe to the East Penn Valley or Northern Berks Merchandiser at: www.windsorpress.com